INVESTOR PRESENTATION

4Q 2023 March 6, 2024



DISCLAIMER

The material that follows is a confidential presentation of general background information about YPF Energía Eléctrica S.A. ("YPF Luz) as of the date of this presentation. It is summarized information and does not intend to be complete. It has been prepared solely for informational purposes and is not to be construed as a solicitation or an offer to buy or sell any securities and should not be treated as giving investment, legal, tax or other advice. It is not targeted to any specific investment objectives, financial situation or needs of any recipient. No representation or warranty, either express or implied, is made as to the accuracy, completeness or reliability of the information contained herein, and no reliance should be placed on the accuracy, fairness or completeness of the information presented, including in relation to statistical data, predictions, estimates or projections, which are used for information purposes only.

This presentation is not intended for distribution to, or use by, any person or entity in any jurisdiction or country where it would be contrary to law or regulation. This presentation does not constitute an offer, or invitation, or solicitation of an offer, to subscribe for or purchase any securities, and neither any part of this presentation shall form the basis of or be relied upon in connection with any contractor commitment whatsoever. Any decision to purchase securities in any offering of securities of YPF Luz should be made solely based on the information contained in a confidential offering document which may be distributed in due course in connection with any offering of securities of YPF Luz, if any.

Certain information contained herein has been obtained from external data sources and such information has not been independently verified.

This presentation may contain "forward-looking statements" as that term is defined in Section 27A of the Securities Act and Section 21E of the U.S. Securities and Exchange Act of 1934, as amended. The words "anticipates", "wishes", "expects", "estimates", "intends", "forecasts", "plans", "predicts", "projects", "targets" and similar words are intended to identify these statements. Any projection, forecast, estimate or other "forward-looking" statement in this presentation only illustrates hypothetical performance under specified assumptions of events or conditions. Such projections, forecasts, estimates or other "forward-looking" statements are not reliable indicators of future results or performance. Prospective investors should understand the assumptions and evaluate whether they are appropriate for their purposes. Some events or conditions may not have been considered or differ materially from such assumptions. The presentation may include figures related to past performance or simulated past performance, which is not a reliable indicator of future results or performance. YPF Luz disclaims any obligation to update its view of risks and uncertainties or to publicly announce the results of any revision to the forward-looking statements made herein, except required under applicable law. You are cautioned not to rely on forward-looking statements as actual results could differ materially from those expressed or implied in the forward-looking statements. All subsequent written and or all forward-looking statements concerning the proposed transaction or other matters and attributable to YPF Luz or any person acting on its behalf are expressly qualified in their entirety by the cautionary statements referenced above.

This presentation contains certain non-IFRS ("International Financial Reporting Standards") financial measures, being Adjusted EBITDA and Adjusted EBITDA margin. Our management believes that disclosure of Adjusted EBITDA can provide useful supplemental information to investors and financial analysts in their review of our ability to service our debt requirements. These non-IFRS measures are provided to enhance investors' overall understanding of our current financial performance and its prospects for the future. Specifically, we believe the non-IFRS measures provide useful information to both management and investors by excluding certain expenses, gains and losses that may not be indicative of our core operating results and business outlook. Adjusted EBITDA and Adjusted EBITDA margin may not be comparable to other similarly titled measures of other companies and have limitations as an analytical tool and should not be considered in isolation or as a substitute for analysis of our operating results as reported under IFRS. Non-IFRS measures including Adjusted EBITDA and Adjusted EBITDA margin are not measurements of our performance or liquidity under IFRS and should not be considered as alternatives to operating profit or net profit, or as alternatives to cash flow from operating activities, or other metrics derived in accordance with IFRS.

AGENDA

1. Company Overview

2. Market Overview

3. Business Highlights & Financials

4. 2024 Outlook

BAJO DEL TORO PILOT



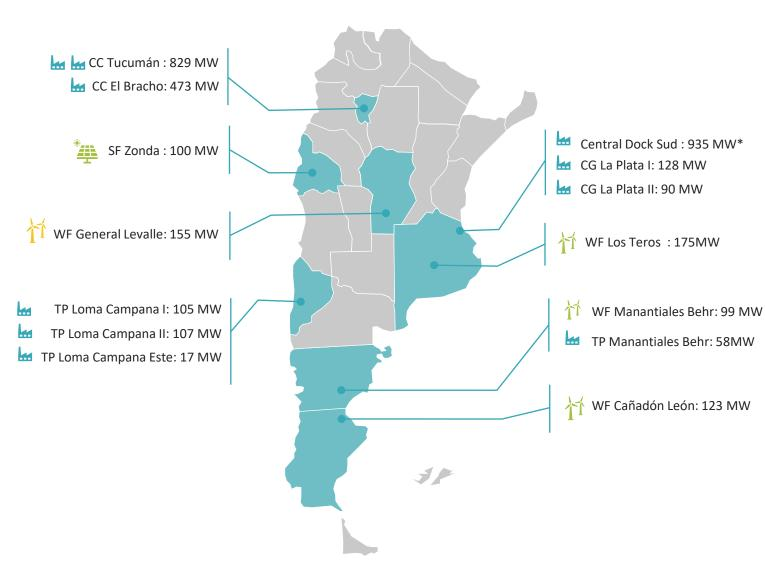
HIGHLIGHTS 2023

- 1. Acquisition, control & consolidation of Central Dock Sud (CDS)
- 2. COD of "El Zonda," our first solar farm
- 3. Increase in sales & EBITDA
- 4. New renewable project COD on track



YPF LUZ AT A GLANCE

OUR POWER GENERATION ASSETS



WF= Wind farm SP= Solar park CC= Combined cycle TP= Thermal Plant CG= Cogeneration

YPF LUZ

IN NUMBERS IN 2023

REVENUES	EBITDA
USD 490 MM	USD 452.7 MM
3,237 MW*	155 MW
IN OPERATION	UNDER CONSTRUCTION
CAPEX 2023 USD 252 MM	14 TOTAL PLANTS (OPERATION + CONSTRUCTION)
35% of mater LEADING MARKET SHARE	#3 GENERATOR IN ARGENTINA

KEY INVESTMENTS HIGHLIGHTS

- Growth opportunities in renewables
- Strong competitive position
- Solid and sound balance sheet



AGENDA

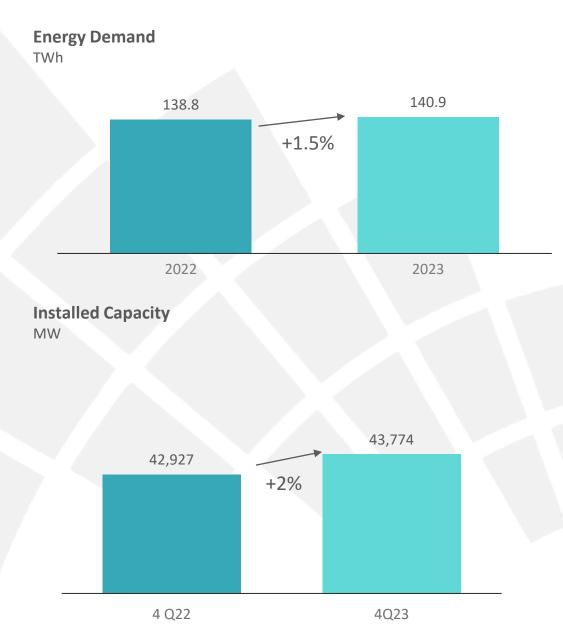
1. Company Overview

2. MARKET OVERVIEW

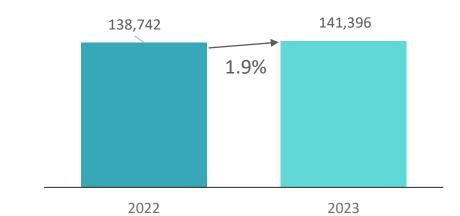
3. Business Highlights & Financials

4. 2024 Outlook

2023 MARKET OVERVIEW

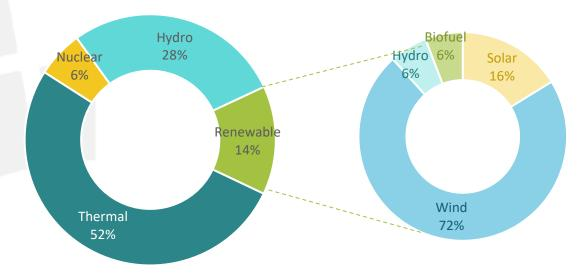






Energy by Source

%



YPF LUZ

AGENDA

1. Company Overview

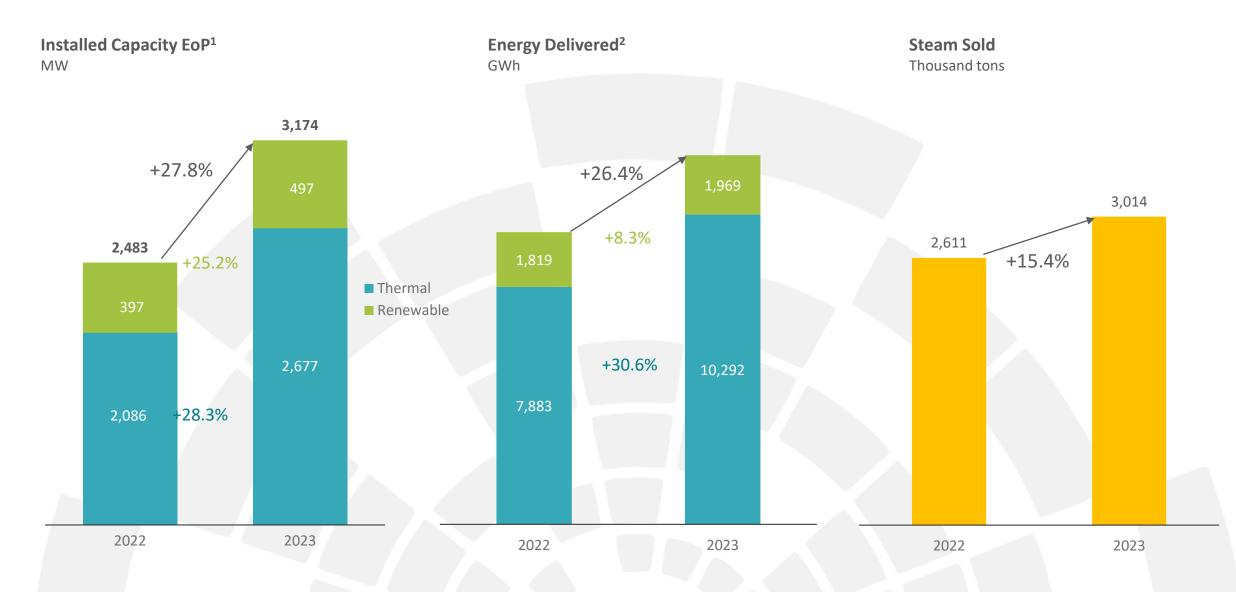
2. Market Overview

3. BUSINESS HIGHLIGHTS & FINANCIALS

4. 2024 Outlook



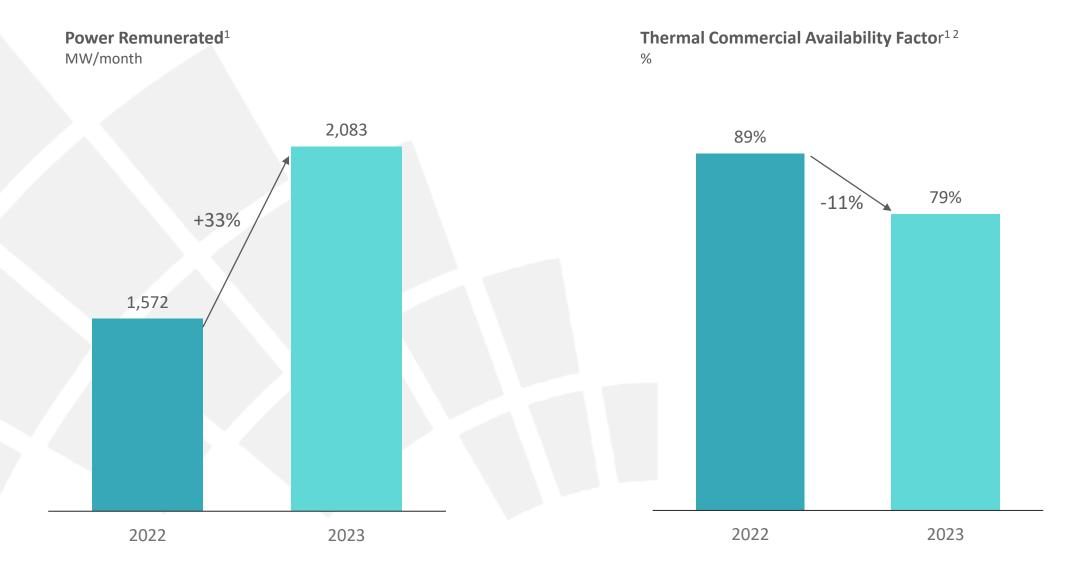
OPERATIONAL FIGURES



1. Includes 100% CDS since the indirect controlling interest in such company (2Q23) and previously 30% indirect stake in CDS. 2. Since 2Q23 includes the controlling indirect interest in Central Dock Sud.

OPERATIONAL FIGURES (continued)

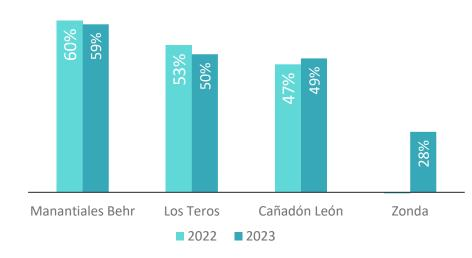
YPF LUZ



2. .Availability payment / contracted capacity;

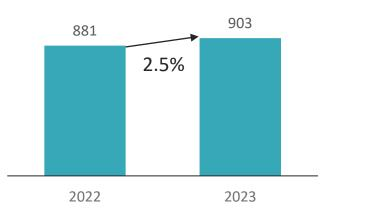
RENEWABLE ENERGY

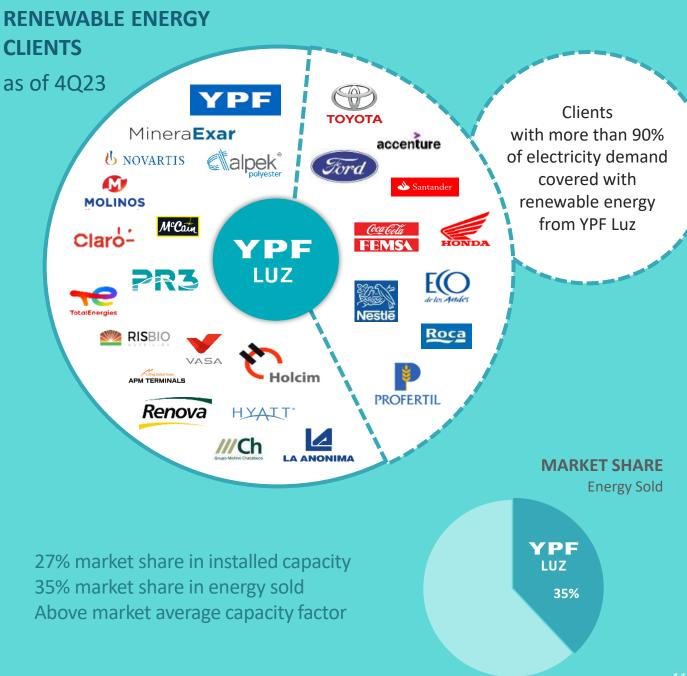
Renewable Energy Capacity Factor %



Emission Savings¹

Thousand tons of CO₂

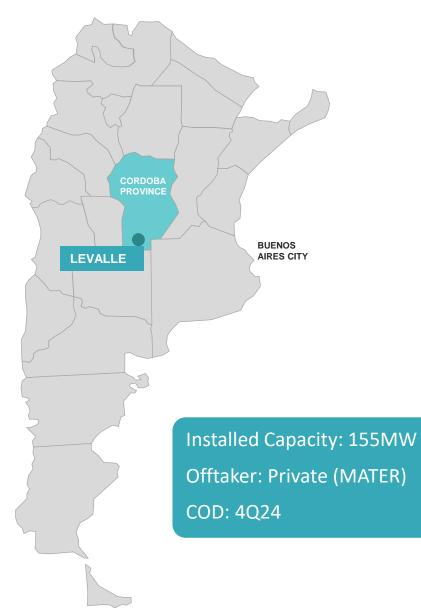




1. Data extracted from CAMMESA for the ton/CO₂ factor and SPHERA for the energy produced by PEMB, PELT and PECL

LEVALLE WIND FARM ON TRACK

YPF LUZ





The fourth YPF Luz wind farm in General Levalle is being developed on a timely basis. As of December 31, 2023 provision of all core components is completed. Project progress has reached over 70%.

REVENUES BREAKDOWN

Revenues by Product¹ Revenues by offtaker Revenues by offtaker % % USD MM 0.1% 0.8% +4% 0 3% 3% 9% 10% -12% 35.3% -3.4% 36.6% +0.5% 173 172 35% 41% +17% +5.1% +1.1% 49.1% 48.6% 241 229 52% 47% -9% -1.8% -5.6% 2.9% 14 3.0% 14 +14.4% 62 12.6% +19.0% 11.0% 52 2022 2023 2022 2023 2022 2023 Power Energy ■ E. Base ■ Fuel & transport ■ CAMMESA ■ Pivate Offtakers ■ Others

Fuel & Transport

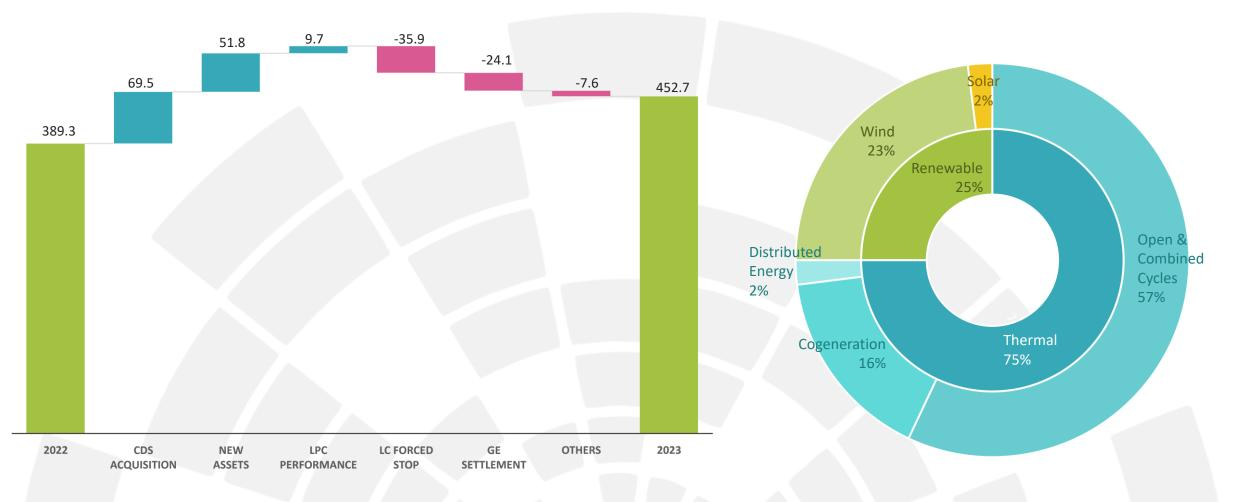
Steam& Others

EBITDA

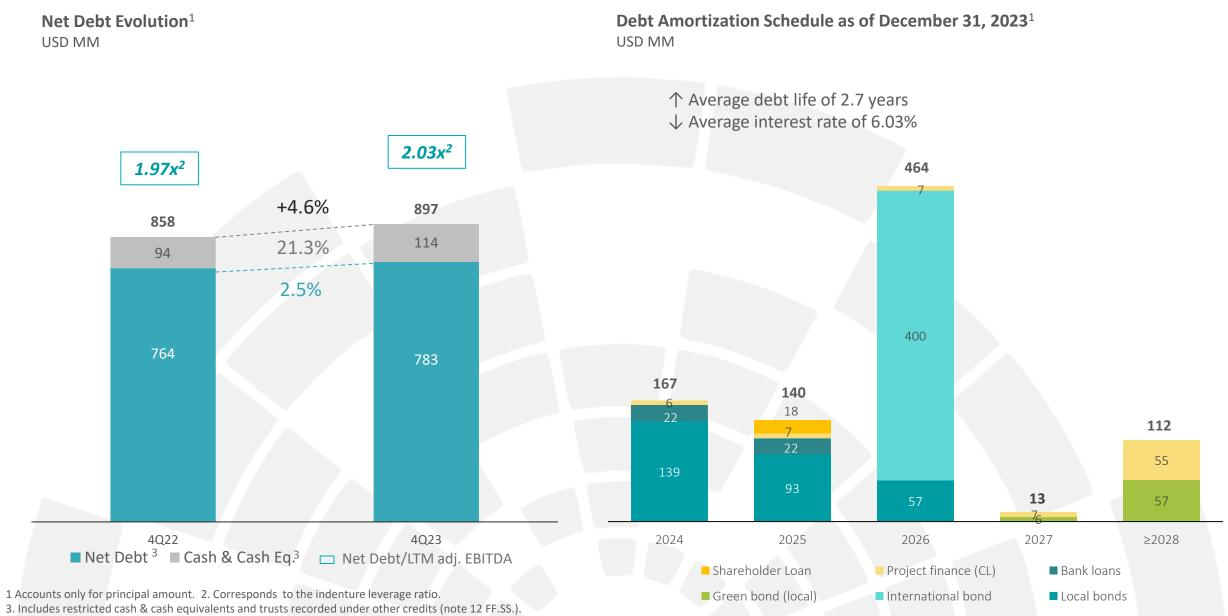
EBITDA Bridge

USD MM

EBITDA by type of generation asset



DEBT



AGENDA

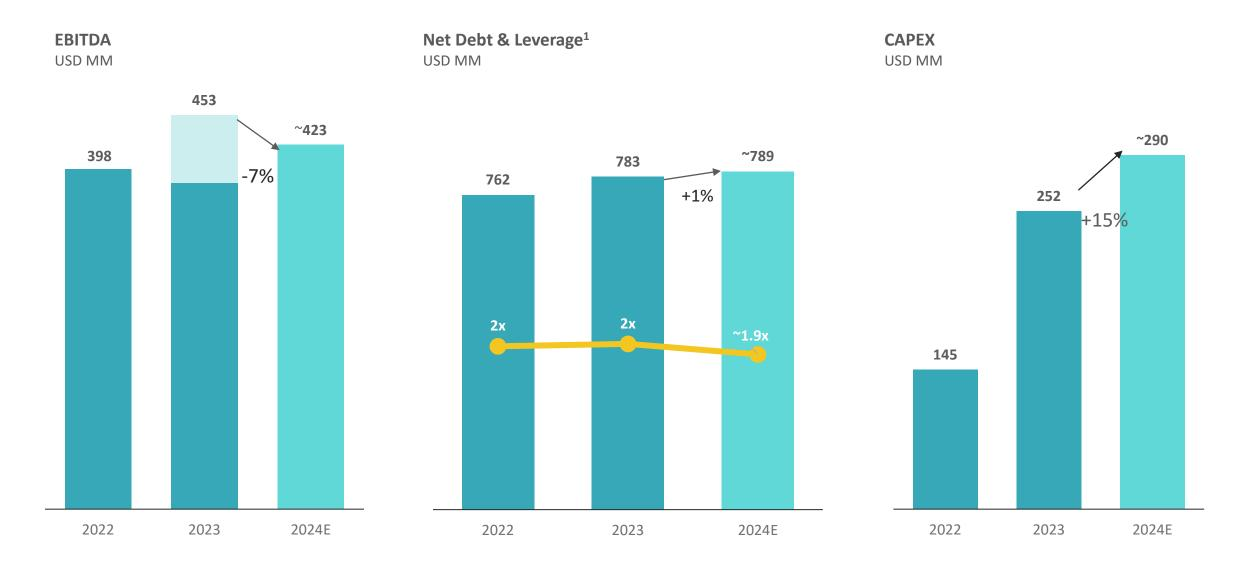
- 1. Company Overview
- 2. Market Overview
- 3. Business Highlights & Financials

4. 2024 OUTLOOK





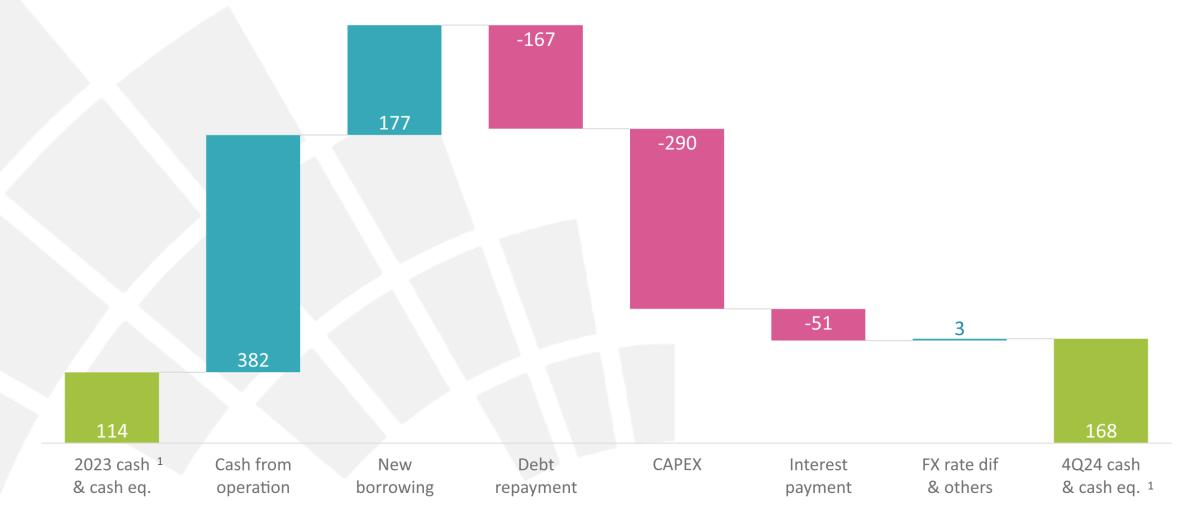
2024 OUTLOOK





CASH FLOW

(USD MM)





SUMMARY

- Consistent growth over the years
 Solid diversified portfolio of assets
- 3. Sound balance sheet
- 4. General Levalle project on schedule

THANK YOU FOR YOUR ATTENTION

Q&A

YPFLUZ Parque Eólico Gral. Levalle

20